

A35185						
base number	LED	Color	Finishes	Ceiling	Reflector	
	Dimming	Temperature	(Diamond)	Thickness	Options	

1.To build a product code in our configurator select the specify button on the base model # product page

2. To build a manual product code on this datasheet choose from the options listed below in blue font and add the suffix to the base model #

GENERAL

Series: Bioniq	
Subseries: Bioniq Round Adjustable	
Brand: Prolicht	
Division: Architectural	
Mounting Type: Trimless	
Mounting Location: Ceiling	
Subcategory: Downlight	

PHYSICAL	
Shape: Round	
Diameter (mm): 136	
Diameter (in): 5 3/8	
Height (mm): 136	
Height (in): 5 ³ / ₈	
Ceiling Thickness (mm): 10 / 12.5 / 15 / 25	
Ceiling Thickness (in): 3/8 or 1/2 or 9/16 or 1	
Min. Recessing Depth (mm): 150	
Min. Recessing Depth (in): 5 $\frac{7}{8}$	
Light Distribution: Adjustable / Downlight	
Weight (kg): 1.024	
Weight (lbs): 2.25	

Fixture Finish: SSR / BKV / CWI / CRY / HAB / UFT / ITA / RUA / FTG / MYG / LOD / PUS / FRO / FUP / KIA / POP / BLS / SPG / MEY / GOH / GUM / CHC / COM / ABZ / JAG / OBR / MOS / ROR

Fixture Material: Aluminum Die Cast Cut-out Measurements:

■ 140mm / 5 1/2" Upon Request: Unique Ceiling Thickness

ELECTRICAL

Lamp Type: LED (Zhaga Standard)
Input Wattage (W): 28.6
Total Output Wattage (W): 26.4
Dimming: Tri-Mode (Non-Dimming and Phase Dimming (120Vac only) and 0-10V Dimming)
Driver Included: No

Driver Location: Recessed Housing Driver Type: Constant Current - Universal Driver Class: Class 2

Housing: See components Input Voltage (V): 120 - 277 Constant Current (MA): 700

LED

Ni la a	. c			
Number	OT	LEI	US:	J

Color Temperature (°K): 2700 / 3000 / 3500 / 4000 Max. Delivered Lumen (lm): 2030 / 2080 / 2185 / 2230 Nominal Lumen (lm): 3210 / 3290 / 3459 / 3530 CRI: >90 CRI Efficiency (%): 63.1 / 61.5 / 63.2 Lamp Life (hrs): 50000 Upon Request: RGB-W Tunable White Special Color Temperature

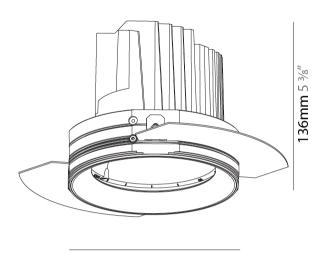
Special LED OPTICAL

Reflector ^o : 20 / 25 / 40	
Adjustability: Rotational 355°; Tilt 30°	
Upon Request: Special Beam Angles	

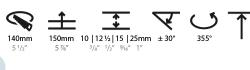
TYPE SPECIFIER QUANTITY DATE



PROJECT



Ø 136mm 5 3/8"

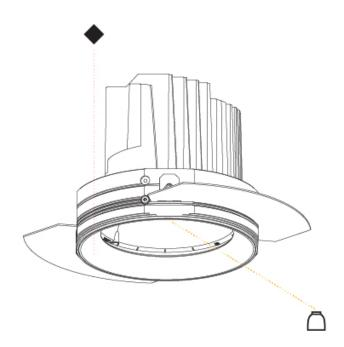






A35185-

ROJECT	
YPE	
PECIFIER	
UANTITY	
ATE	







A35188				
base number	LED	Color	Finishes	Ceiling

- 1.To build a product code in our configurator select the specify button on the base model # product page
- 2. To build a manual product code on this datasheet choose from the options listed below in blue font and add the suffix to the base model #

GENERAL

Series: Bioniq	
Subseries: Bioniq Round Adjustable	
Brand: Prolicht	
Division: Architectural	
Mounting Type: Trimless	
Mounting Location: Ceiling	
Subcategory: Downlight	

Subcategory: Downlight
PHYSICAL
Shape: Round
Diameter (mm): 136
Diameter (in): 5 1/8
Height (mm): 136
Height (in): 5 3/8
Ceiling Thickness (mm): 10 / 12.5 / 15 / 25
Ceiling Thickness (in): 3/8 or 1/2 or 9/16 or 1

Min. Recessing Depth (mm): 150 Min. Recessing Depth (in): $5\frac{7}{8}$

Lamp Type: LED (Zhaga Standard)

Light Distribution: Adjustable / Downlight

Weight (kg): 1.02 Weight (lbs): 2.24

Fixture Finish: SSR / BKV / CWI / CRY / HAB / UFT / ITA / RUA / FTG / MYG / LOD / PUS / FRO / FUP / KIA / POP / BLS / SPG / MEY / GOH / GUM / CHC / COM / ABZ / JAG / OBR / MOS / ROR

Fixture Material: Aluminum Die Cast
Cut-out Measurements: 🛭 140mm / 5 1/2"
Upon Request: Unique Ceiling Thickness

ELECTRICAL

Input Wattage (W): 13.2 / 16.5

Total Output Wattage (W): 12.1 / 14.7

Dimming: Tri-Mode (Non-Dimming and Phase Dimming (120Vac only) and 0-10V Dimming)

Driver Included: No

Driver Location: Recessed Housing

Driver Type: Constant Current - Universal

Driver Class: Class 2

Housing: See components

Housing: See components Input Voltage (V): 120 - 277 Constant Current (MA): 350

LED

Number of LEDs: 1

Color Temperature (°K): 2700 / 3000 / 3500 / 4000

Max. Delivered Lumen (lm): 870 / 970 / 1038 / 1060

Nominal Lumen (lm): 960 / 1070 / 1156 / 1180

CRI: >90 CRI

Efficiency (%): 90.5

Lamp Life (hrs): 50000

Upon Request: RGB-W Tunable White Special Color Temperature Special LED

OPTICAL

Reflector°: 10

Beam Angle: Narrow

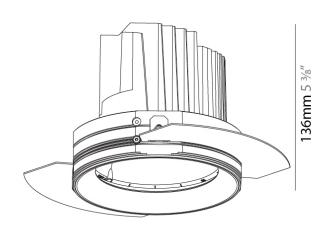
Adjustability: Rotational 355°; Tilt 30°

Upon Request: Special Beam Angles

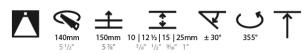
RATINGS AND CERTIFICATIONS 382, F 416-247-9319, www.zaneen.com

PROJECT
TYPE
SPECIFIER
QUANTITY
DATE





Ø 136mm 5 3/8"



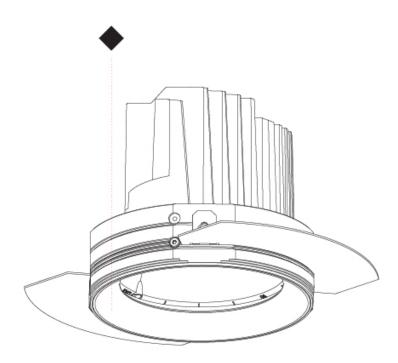


Page 3/18



A35188-

PROJECT			
TYPE			
SPECIFIER			
QUANTITY			
DATE			







BIONIQ ROUND DEEP TRIMLESS

A35191						
base number	Color	Finishes	Ceiling	Reflector	Lens	
	Temperature	(Diamond)	Thickness	Options	Options	

1.To build a product code in our configurator select the specify button on the base model # product page

2. To build a manual product code on this datasheet choose from the options listed below in blue font and add the suffix to the base model #

GENERAL

Series: Bioniq	
Subseries: Bioniq Round Deep	
Brand: Prolicht	
Division: Architectural	
Mounting Type: Trimless	
Mounting Location: Ceiling	
Subcategory: Downlight	

PHYSICAL	
Shape: Round	
Diameter (mm): 107	
Diameter (in): 4 ³ / ₁₆	
Height (mm): 130	
Height (in): 5 ½	
Ceiling Thickness (mm): 10 / 12.5 / 15 / 25	
Ceiling Thickness (in): 3/8 or 1/2 or 9/16 or 1	
Min. Recessing Depth (mm): 150	
Min. Recessing Depth (in): 5 1/8	

Light Distribution: Downlight

Weight (kg): 0.646 Weight (lbs): 1.42

Fixture Finish: SSR / BKV / CWI / CRY / HAB / UFT / ITA / RUA / FTG / MYG / LOD / PUS / FRO / FUP / KIA / POP / BLS / SPG / MEY / GOH / GUM / CHC / COM / ABZ / JAG / OBR / MOS / ROR

Fixture Material: Aluminum Die Cast Cut-out Measurements:

☐ 111mm / 4 3/8" Upon Request: Unique Ceiling Thickness

ELECTRICAL

Lamp Type: LED (Zhaga Standard)

Input Wattage (W): 13

Total Output Wattage (W): 11.8

Dimming: Tri-Mode (Non-Dimming and Phase Dimming (120Vac only) and 0-10V Dimming)

Driver Included: No

Driver Location: Recessed Housing

Driver Type: Constant Current - Universal

Driver Class: Class 2

Housing: See components

Input Voltage (V): 120 - 277

Constant Current (MA): 350

LED

Number of LEDs: 1

Color Temperature (°K): 2700 / 3000 / 3500 / 4000

Max. Delivered Lumen (lm): 876 / 909 / 955 / 974

Nominal Lumen (lm): 1304 / 1352 / 1421 / 1450

CRI: >90 CRI

Efficiency (%): 87.9 / 88.4 / 87.9

Lamp Life (hrs): 50000

Upon Request: RGB-W Tunable White Special Color Temperature Special LED

OPTICAL

Reflector°: 18 / 42 / 60

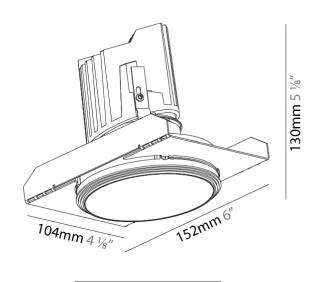
Optic°: Lens Pack - No Lens / Linear Spread Lens / Honeycomb / Spread

Upon Request: Special Beam Angles

RATINGS AND CERTIFICATIONS 382, F 416-247-9319, www.zaneen.com

PROJECT TYPE SPECIFIER QUANTITY DATE





Ø 107mm 4 3/16"









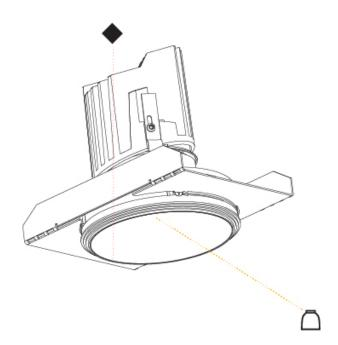




BIONIQ ROUND DEEP TRIMLESS

A35191-

PROJECT	
TYPE	
SPECIFIER	
QUANTITY	
DATE	







A35209-			-	-
base number	LED	Color	Finishes	Ceiling

1.To build a product code in our configurator select the specify button on the base model # product page

2. To build a manual product code on this datasheet choose from the options listed below in blue font and add the suffix to the base model #

GENERAL

Series: Bioniq	
Subseries: Bioniq Round Semi Adjustable	
Brand: Prolicht	
Division: Architectural	
Mounting Type: Trimless	
Mounting Location: Ceiling	
Subcategory: Downlight	

Mounting Location: Ceiling
Subcategory: Downlight
PHYSICAL
Shape: Round
Diameter (mm): 136
Diameter (in): 5 ³ / ₈
Height (mm): 136
Height (in): 5 ³ / ₈
Ceiling Thickness (mm): 10 / 12.5 / 15 / 25
Ceiling Thickness (in): 3/8 or 1/2 or 9/16 or 1
Min. Recessing Depth (mm): 150
Min. Recessing Depth (in): 5 1/8
Light Distribution: Adjustable / Downlight
Weight (kg): 1.04
Weight (lbs): 2.29
Fixture Finish: SSR / BKV / CWI / CRY / HAB / UFT / ITA / RUA / FTG / MYG

LOD / PUS / FRO / FUP / KIA / POP / BLS / SPG / MEY / GOH / GUM / CHC COM / ABZ / JAG / OBR / MOS / ROR

Fixture Material: Aluminum Die Cast Cut-out Measurements:

■ 140mm / 5 1/2" Upon Request: Unique Ceiling Thickness

ELECTRICAL

Lamp Type: LED (Zhaga Standard) Input Wattage (W): 13.2 / 16.5 Total Output Wattage (W): 12.1 / 14.7 Dimming: Tri-Mode (Non-Dimming and Phase Dimming (120Vac only) and 0-10V Dimming)

Driver Location: Recessed Housing Driver Type: Constant Current - Universal Driver Class: Class 2

Housing: See components Input Voltage (V): 120 - 277 Constant Current (MA): 350

LED

Number of LEDs: 1

Driver Included: No

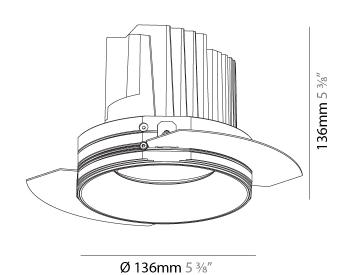
Color Temperature (°K): 2700 / 3000 / 3500 / 4000 Max. Delivered Lumen (lm): 870 / 970 / 1038 / 1060 Nominal Lumen (lm): 960 / 1070 / 1156 / 1180 CRI: >90 CRI Efficiency (%): 90.5 Lamp Life (hrs): 50000 Upon Request: RGB-W Tunable White Special Color Temperature

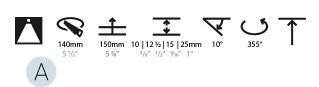
Special LED OPTICAL

Reflector°: 10 Adjustability: Rotational 355°; Tilt 10° Upon Request: Special Beam Angles

PROJECT TYPE SPECIFIER QUANTITY DATE





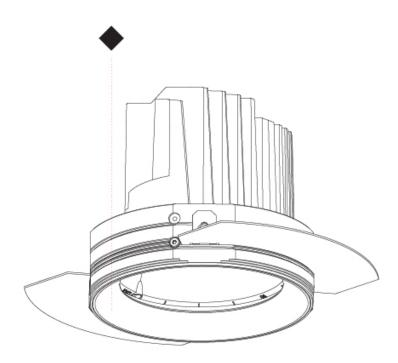


Page 7/18



A35209-

PROJECT	
ТҮРЕ	
SPECIFIER	
QUANTITY	
DATE	







TRIMLESS

A35212	-	-	-	-	-	-
base number	Color	Finishes		Finishes	Ceiling	Reflector

- 1.To build a product code in our configurator select the specify button on the base model # product page
- 2. To build a manual product code on this datasheet choose from the options listed below in blue font and add the suffix to the base model #

GENERAL

Series: Bioniq
Subseries: Bioniq Square Adjustable Comfort
Brand: Prolicht
Division: Architectural
Mounting Type: Trimless
Mounting Location: Ceiling
Subcatagony Downlight

Subcategory, Downlight
PHYSICAL
Shape: Square
Length (mm): 106
Length (in): 4 ³ / ₁₆
Width (mm): 106
Width (in): 4 ³ / ₁₆
Height (mm): 134
Height (in): 5 1/4
Ceiling Thickness (mm): 10 / 12.5 / 15 / 25
Ceiling Thickness (in): 3/8 or 1/2 or 9/16 or 1

Min. Recessing Depth (mm): 150

Min. Recessing Depth (in): $5\frac{7}{8}$

Light Distribution: Adjustable / Downlight

Weight (kg): 0.655

Weight (lbs): 1.44

Fixture Finish: SSR / BKV / CWI / CRY / HAB / UFT / ITA / RUA / FTG / MYG / LOD / PUS / FRO / FUP / KIA / POP / BLS / SPG / MEY / GOH / GUM / CHC / COM / ABZ / JAG / OBR / MOS / ROR

Fixture Material: Aluminum Die Cast

Cut-out Measurements: 120mm / 4 3/4" x 120mm / 4 3/4"

Upon Request: Unique Ceiling Thickness

ELECTRICAL

Lamp Type: LED (Zhaga Standard)

Input Wattage (W): 15.5

Total Output Wattage (W): 14.5

Dimming: Tri-Mode (Non-Dimming and Phase Dimming (120Vac only)

and 0-10V Dimming)

Driver Included: No

Driver Location: Recessed Housing

Driver Type: Constant Current - Universal

Driver Class: Class 2

Housing: See components

Input Voltage (V): 120 - 277

Constant Current (MA): 500

LED

Number of LEDs: 1

Color Temperature (°K): 2700 / 3000 / 3500 / 4000

Max. Delivered Lumen (lm): 940 / 980 / 1029 / 1050

Nominal Lumen (lm): 1386 / 1438 / 1511 / 1542

CRI: >90 CRI

Efficiency (%): 87.9 / 88.4 / 87.9

Lamp Life (hrs): 50000

Upon Request: RGB-W Tunable White Special Color Temperature Special LED

OPTICAL

Reflector°: 20 / 40 / 60

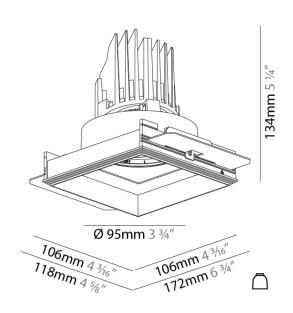
Adjustability: Rotational 355°; Tilt 30°

Upon Request: Special Beam Angles

QUANTITY DATE



PROJECT TYPE SPECIFIER







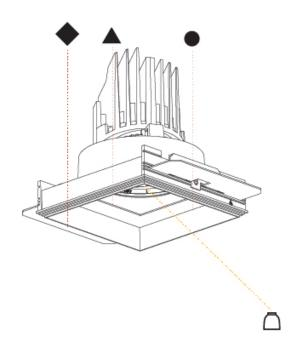
Page 9/18



TRIMLESS

A35212-

PROJECT	
TYPE	_
SPECIFIER	_
QUANTITY	_
DATE	







TRIMLESS

A35215	-	-	=	-	-	-
base number	LED	Color	Finishes	Finishes	Finishes	Ceiling
	Dimming	Temperature	(Diamond)	(Triangle)	(Circle)	Thickness

- 1.To build a product code in our configurator select the specify button on the base model # product page
- 2. To build a manual product code on this datasheet choose from the options listed below in blue font and add the suffix to the base model #

GENERAL

Series: Bioniq	
Subseries: Bioniq Square Adjustable Comfort	
Brand: Prolicht	
Division: Architectural	
Mounting Type: Trimless	
Mounting Location: Ceiling	
Subcategory: Downlight	

PHYSICAL
Shape: Square
Length (mm): 106
Length (in): 4 3/16
Width (mm): 106
Width (in): 4 ³ / ₁₆
Height (mm): 134
Height (in): 5 ½
Ceiling Thickness (mm): 10 / 12.5 / 15 / 25

Ceiling Thickness (in): 3/8 or 1/2 or 9/16 or 1 Min. Recessing Depth (mm): 150

Min. Recessing Depth (in): 5 1/8

Light Distribution: Adjustable / Downlight

Weight (kg): 0.655

Weight (lbs): 1.44

Fixture Finish: SSR / BKV / CWI / CRY / HAB / UFT / ITA / RUA / FTG / MYG / LOD / PUS / FRO / FUP / KIA / POP / BLS / SPG / MEY / GOH / GUM / CHC / COM / ABZ / JAG / OBR / MOS / ROR

Fixture Material: Aluminum Die Cast

Cut-out Measurements: 120mm / 4 3/4" x 120mm / 4 3/4"

Upon Request: Unique Ceiling Thickness

ELECTRICAL

Lamp Type: LED (Zhaga Standard) Input Wattage (W): 13.2 / 16.5

Total Output Wattage (W): 12.1 / 14.7

Dimming: Tri-Mode (Non-Dimming and Phase Dimming (120Vac only) and 0-10V Dimming)

Driver Included: No

Driver Location: Recessed Housing

Driver Type: Constant Current - Universal

Driver Class: Class 2

Housing: See components

Input Voltage (V): 120 - 277

Constant Current (MA): 350

LED

Number of LEDs: 1

Color Temperature (°K): 2700 / 3000 / 3500 / 4000

Max. Delivered Lumen (lm): 850 / 950 / 1019 / 1040

Nominal Lumen (lm): 960 / 1070 / 1156 / 1180

CRI: >90 CRI

Efficiency (%): 88.5

Lamp Life (hrs): 50000

Upon Request: RGB-W Tunable White Special Color Temperature Special LED

OPTICAL

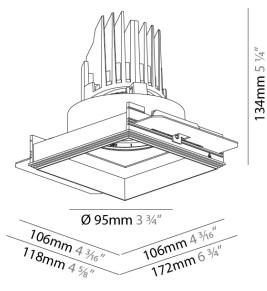
Reflector°: 10

Adjustability: Rotational 355°; Tilt 30°

Upon Request: Special Beam Angles

PROJECT TYPE SPECIFIER QUANTITY DATE









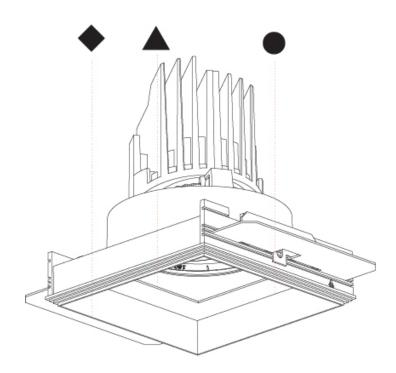
Page 11/18



TRIMLESS

A35215-

PROJECT	
TYPE	_
SPECIFIER	_
QUANTITY	_
DATE	







A37884	-		_	-	-
base number	LED	Color	Finishes (Diamond)	Finishes (Triangle)	Ceiling

- 1.To build a product code in our configurator select the specify button on the base model # product page
- 2. To build a manual product code on this datasheet choose from the options listed below in blue font and add the suffix to the base model #

GENERAL
Series: Bioniq
Subseries: Bioniq Square Adjustable
Brand: Prolicht
Division: Architectural
Mounting Type: Trimless
Mounting Location: Ceiling
Subcategory: Downlight

Subcutegory, Downinght
PHYSICAL
Shape: Square
Diameter (mm): 95
Diameter (in): 3 ³ / ₄
Length (mm): 106
Length (in): $4\frac{3}{16}$
Width (mm): 106
Width (in): 4 ³ / ₁₆
Height (mm): 134
Height (in): 5 ½
Ceiling Thickness (mm): 10 / 12.5 / 15 / 25
Ceiling Thickness (in): 3/8 or 1/2 or 9/16 or 1
Min. Recessing Depth (mm): 150
Min. Recessing Depth (in): 5 1/8
Light Distribution: Adjustable / Downlight

Weight (lbs): 1.45 Fixture Finish: SSR / BKV / CWI / CRY / HAB / UFT / ITA / RUA / FTG / MYG / LOD / PUS / FRO / FUP / KIA / POP / BLS / SPG / MEY / GOH / GUM / CHC / COM / ABZ / JAG / OBR / MOS / ROR

Fixture Material: Aluminum Die Cast

Cut-out Measurements: 120mm / 4 3/4" x 120mm / 4 3/4"

Upon Request: Unique Ceiling Thickness

ELECTRICAL

Weight (kg): 0.657

Lamp Type: LED (Zhaga Standard)	
Input Wattage (W): 13.2 (2700K) / 16.5	
Total Output Wattage (W): 12 (2700K) / 15	
Dimming: Tri-Mode (Non-Dimming and Phase Dimming (120Vac	on

and 0-10V Dimming)

Driver Included: No

Driver Location: Recessed Housing

Driver Type: Constant Current - Universal

Driver Class: Class 2

Housing: See components

Input Voltage (V): 120 - 277

Constant Current (MA): 350

LED

Number of LEDs: 1

Color Temperature (°K): 2700 / 3000 / 3500 / 4000

Max. Delivered Lumen (lm): 850 / 950 / 1019 / 1040

Nominal Lumen (lm): 960 / 1070 / 1156 / 1180

CRI: >90 CRI

Efficiency (%): 88.5

Lamp Life (hrs): 50000

Upon Request: RGB-W Tunable White Special Color Temperature

Special LED

OPTICAL

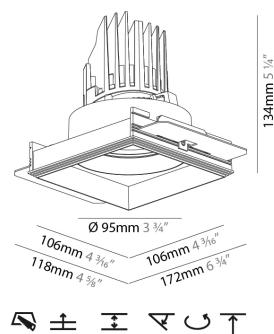
Reflector°: 10 Adjustability: Rotational 355°; Tilt 30°

Upon Request: Special Beam Angles

TRATINGS AND CERTIFICATIONS -3382, F 416-247-9319, www.zaneen.com

PROJECT TYPE SPECIFIER QUANTITY DATE







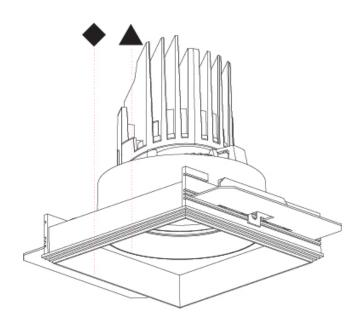


Page 13/18



A37884-

PROJECT
ГҮРЕ
SPECIFIER
QUANTITY
DATE







base number	LED	Color	Finishes	Finishes	Ceiling	Reflecto
	Dimming	Temperature	(Diamond)	(Triangle)	Thickness	Options

PROJECT			
TYPE			
SPECIFIER			
QUANTITY			
DATE			

- 1. To build a product code in our configurator select the specify button on the base model # product page
- 2. To build a manual product code on this datasheet choose from the options listed below in blue font and add the suffix to the base model #

GENERAL

GENERAL	
Series: Bioniq	
Subseries: Bioniq Square Adjustable	
Brand: Prolicht	
Division: Architectural	
Mounting Type: Trimless	
Mounting Location: Ceiling	
Subcategory: Downlight	

Mounting Location: Ceiling Subcategory: Downlight PHYSICAL Shape: Square Diameter (mm): 95 Diameter (in): 3 $\frac{3}{4}$ Length (mm): 106 Length (in): 4 $\frac{3}{7}$ ₁₆ Width (mm): 106 Width (in): 4 $\frac{3}{4}$ ₆ Height (mm): 134 Height (in): 5 $\frac{7}{4}$ Ceiling Thickness (mm): 10 / 12.5 / 15 / 25 Ceiling Thickness (in): 3/8 or 1/2 or 9/16 or 1 Min. Recessing Depth (mm): 150 Min. Recessing Depth (in): 5 $\frac{7}{6}$ Light Distribution: Adjustable / Downlight Weight (kg): 0.655 Weight (lbs): 1.44	Mounting Type. Trimless
PHYSICAL Shape: Square Diameter (mm): 95 Diameter (in): $3\frac{3}{4}$ Length (mm): 106 Length (in): $4\frac{3}{16}$ Width (mm): 106 Width (in): $4\frac{3}{16}$ Height (in): $5\frac{1}{4}$ Ceiling Thickness (mm): $10 / 12.5 / 15 / 25$ Ceiling Thickness (in): $3/8$ or $1/2$ or $9/16$ or 1 Min. Recessing Depth (mm): 150 Min. Recessing Depth (in): $5\frac{7}{8}$ Light Distribution: Adjustable / Downlight Weight (kg): 0.655	Mounting Location: Ceiling
Shape: Square Diameter (mm): 95 Diameter (in): $3\frac{3}{4}$ Length (mm): 106 Length (in): $4\frac{3}{16}$ Width (mm): 106 Width (in): $4\frac{3}{16}$ Height (mm): 134 Height (in): $5\frac{1}{4}$ Ceiling Thickness (mm): $10/12.5/15/25$ Ceiling Thickness (in): $3/8$ or $1/2$ or $9/16$ or 1 Min. Recessing Depth (mm): 150 Min. Recessing Depth (in): $5\frac{7}{8}$ Light Distribution: Adjustable / Downlight Weight (kg): 0.655	Subcategory: Downlight
Diameter (mm): 95 Diameter (in): 3 3 / ₄ Length (mm): 106 Length (in): 4 3 / _{1s} Width (mm): 106 Width (in): 4 3 / _{1s} Height (mm): 134 Height (in): 5 1 / ₄ Ceiling Thickness (mm): 10 / 12.5 / 15 / 25 Ceiling Thickness (in): 3/8 or 1/2 or 9/16 or 1 Min. Recessing Depth (mm): 150 Min. Recessing Depth (in): 5 7 / ₈ Light Distribution: Adjustable / Downlight Weight (kg): 0.655	PHYSICAL
Diameter (in): $3\frac{3}{4}$ Length (mm): 106 Length (in): $4\frac{3}{2}$ Width (mm): 106 Width (in): $4\frac{3}{2}$ Height (mm): 134 Height (in): $5\frac{3}{4}$ Ceiling Thickness (mm): $10\frac{7}{2}$ Ceiling Thickness (in): $3/8$ or $1/2$ or $9/16$ or 1 Min. Recessing Depth (mm): 150 Min. Recessing Depth (in): $5\frac{7}{8}$ Light Distribution: Adjustable / Downlight Weight (kg): 0.655	Shape: Square
Length (mm): 106 Length (in): $4\frac{3}{1_{16}}$ Width (mm): 106 Width (in): $4\frac{3}{1_{16}}$ Height (mm): 134 Height (in): $5\frac{5}{4}$ Ceiling Thickness (mm): $10 / 12.5 / 15 / 25$ Ceiling Thickness (in): $3/8$ or $1/2$ or $9/16$ or 1 Min. Recessing Depth (mm): 150 Min. Recessing Depth (in): $5\frac{7}{8}$ Light Distribution: Adjustable / Downlight Weight (kg): 0.655	Diameter (mm): 95
Length (in): $4\frac{3}{7}_{16}$ Width (mm): 106 Width (in): $4\frac{3}{5}_{16}$ Height (mm): 134 Height (in): $5\frac{5}{7}_{4}$ Ceiling Thickness (mm): $10 / 12.5 / 15 / 25$ Ceiling Thickness (in): $3/8$ or $1/2$ or $9/16$ or 1 Min. Recessing Depth (mm): 150 Min. Recessing Depth (in): $5\frac{7}{8}$ Light Distribution: Adjustable / Downlight Weight (kg): 0.655	Diameter (in): 3 ³ / ₄
Width (mm): 106 Width (in): $4\frac{3}{16}$ Height (mm): 134 Height (in): $5\frac{1}{14}$ Ceiling Thickness (mm): $10/12.5/15/25$ Ceiling Thickness (in): $3/8$ or $1/2$ or $9/16$ or 1 Min. Recessing Depth (mm): 150 Min. Recessing Depth (in): $5\frac{7}{8}$ Light Distribution: Adjustable / Downlight Weight (kg): 0.655	Length (mm): 106
Width (in): $4\sqrt[3]{16}$ Height (mm): 134 Height (in): $5\sqrt[3]{4}$ Ceiling Thickness (mm): $10/12.5/15/25$ Ceiling Thickness (in): $3/8$ or $1/2$ or $9/16$ or 1 Min. Recessing Depth (mm): 150 Min. Recessing Depth (in): $5\sqrt[3]{6}$ Light Distribution: Adjustable / Downlight Weight (kg): 0.655	Length (in): $4\frac{3}{16}$
Height (mm): 134 Height (in): $5\frac{1}{4}$ Ceiling Thickness (mm): $10 / 12.5 / 15 / 25$ Ceiling Thickness (in): $3/8$ or $1/2$ or $9/16$ or 1 Min. Recessing Depth (mm): 150 Min. Recessing Depth (in): $5\frac{1}{8}$ Light Distribution: Adjustable / Downlight Weight (kg): 0.655	Width (mm): 106
Height (in): $5\frac{1}{4}$ Ceiling Thickness (mm): $10 / 12.5 / 15 / 25$ Ceiling Thickness (in): $3/8$ or $1/2$ or $9/16$ or 1 Min. Recessing Depth (mm): 150 Min. Recessing Depth (in): $5\frac{1}{8}$ Light Distribution: Adjustable / Downlight Weight (kg): 0.655	Width (in): 4 ³ / ₁₆
Ceiling Thickness (mm): 10 / 12.5 / 15 / 25 Ceiling Thickness (in): 3/8 or 1/2 or 9/16 or 1 Min. Recessing Depth (mm): 150 Min. Recessing Depth (in): 5 ½ Light Distribution: Adjustable / Downlight Weight (kg): 0.655	Height (mm): 134
Ceiling Thickness (in): $3/8$ or $1/2$ or $9/16$ or 1 Min. Recessing Depth (mm): 150 Min. Recessing Depth (in): $5\frac{7}{8}$ Light Distribution: Adjustable / Downlight Weight (kg): 0.655	Height (in): 5 1/4
Min. Recessing Depth (mm): 150 Min. Recessing Depth (in): $5\frac{7}{8}$ Light Distribution: Adjustable / Downlight Weight (kg): 0.655	Ceiling Thickness (mm): 10 / 12.5 / 15 / 25
Min. Recessing Depth (in): $5\frac{7}{8}$ Light Distribution: Adjustable / Downlight Weight (kg): 0.655	Ceiling Thickness (in): 3/8 or 1/2 or 9/16 or 1
Light Distribution: Adjustable / Downlight Weight (kg): 0.655	Min. Recessing Depth (mm): 150
Weight (kg): 0.655	Min. Recessing Depth (in): 5 $\frac{7}{8}$
	Light Distribution: Adjustable / Downlight
Weight (lbs): 1.44	Weight (kg): 0.655
	Weight (lbs): 1.44

LOD / PUS / FRO / FUP / KIA / POP / BLS / SPG / MEY / GOH / GUM / CHC / COM / ABZ / JAG / OBR / MOS / ROR

Fixture Material: Aluminum Die Cast

Cut-out Measurements: 120mm / 4 3/4" x 120mm / 4 3/4"

Upon Request: Unique Ceiling Thickness

ELECTRICAL

Lamp Type: LED (Zhaga Standard)
Input Wattage (W): 16.5
Total Output Wattage (W): 14.5
Dimming: Tri-Mode (Non-Dimming and Phase Dimming (120Vac only)

Fixture Finish: SSR / BKV / CWI / CRY / HAB / UFT / ITA / RUA / FTG / MYG /

and 0-10V Dimming)

Driver Included: No

Driver Location: Recessed Housing

<u>Driver Type: Constant Current - Universal</u>

Driver Class: Class 2

Housing: See components

Input Voltage (V): 120 - 277

Constant Current (MA): 500

LED

Number of LEDs: 1

Color Temperature (°K): 2700 / 3000 / 3500 / 4000

Max. Delivered Lumen (lm): 940 / 980 / 1029 / 1050

Nominal Lumen (lm): 1386 / 1438 / 1511 / 1542

CRI: >90 CRI

Efficiency (%): 87.9 / 88.4 / 87.9

Lamp Life (hrs): 50000

Upon Request: RGB-W Tunable White Special Color Temperature

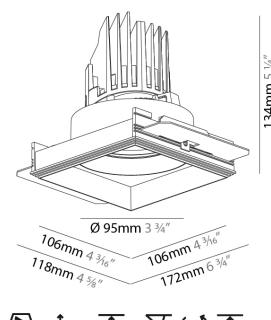
Special LED

OPTICAL

Reflector°: 20 / 40 / 60

Adjustability: Rotational 355°; Tilt 30°

Upon Request: Special Beam Angles





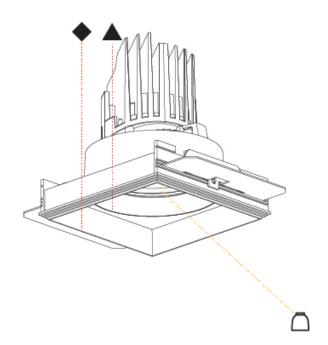


Page 15/18



A37887-

ROJECT
YPE
PECIFIER
UANTITY
ATE







BIONIQ

COLOR FINISH CHART

PROJECT		
TYPE		
SPECIFIER		
QUANTITY		
DATE		

Fixture Finish



Digital: Not all screens are calibrated the same, and therefore, colors will appear differently between screens. **Physical:** When texture is involved, there will be variations in color, character and tone within a product series and between product families.

Gun Metal: No Gun Metal finish is alike. It combines a mixture of transparent and black color particles which ensures a highly individual effect and no luminaire being identical. **Champagne Cream, Copper Mine, Ancient Bronze + Jazz Gold:** These finishes have slight fading from specific powder coating production. Each luminaire will slightly vary.





BIONIQ

LEGEND

T		_	a 85		special LED (upon request) PGR_PGRW_tunable
<u></u>	floor-mounted	¥	pivotable	⊛	special LED (upon request) RGB, RGBW, tunable, gold+, meat+, art+, fashion+
7	wall and ceiling: recessed and surface mounted	ى	rotating	0	warm dim / natural dimming LED
$\overline{\uparrow}$	ceiling-mounted and wall-mounted	Œ	illuminate tilted	0	rechargeable battery powered
\rightarrow	wall-mounted	I	color of suspension cable	71-600	fixture with natural vivid LED (upon request)
Y	omni-directional light distribution	1	length of suspension cable	CRI	color rendering index
$\dot{\Delta}$	direct light distribution		reflector degree selection	(K)	color temperature
X	direct/indirect light distribution	s s	super spot	(LM)	lumen (luminous flux)
Y	indirect light distribution	*	lens	₩	efficacy (lumens per watt)
	asymmetric light distribution	8	lens pack	UGR	Unified Glare Rating (UGR) range from 5-40
	aura light distribution	0	shine ring	*	marine grade (AISI 316 stainless steel)
R	round wall or ceiling cut-out	0	integrated shine ring with diffuser	30	walk on
ZŢ	square wall or ceiling cut-out		free individual colors 01-29	②	drive on
4	the supplied jig specifies the cutout dimensions	Ĉ	individual colors: 00 (free of charge), 01-25 (extra charge)	OSC	Dark Sky Compliance
□ •+	minimum distance (meters) lamp - object	♦	luminaire part to be colored (F1)	Ġ	Americans with Disabilities Act (less than 4" off the wall located between 27"-84" from floor)
$\hat{\pm}$	recessed depth		luminaire part to be colored (F2)		lamp protected against explosion
<u></u>	ceiling thickness in mm	•	luminaire part to be colored (F3)		blown glass using traditional methods by master glass blower
1	ceiling thickness selection		luminaire part to be colored (F4)	4⊚	acoustic material
	dimmable DP (phase), DV (0-10V), DD (dali), DS (step-dim)	•	luminaire part to be colored (F5)		protection class I, protection insulation
	included or excluded LED driver/transformer/ control gear	•	color of 3-circuit adaptor		protection class II, protection insulation
8	separately switchable	\odot	indirect diffuser	. .	ETL Certified to UL and CSA Standards
9	sensor	0	direct diffuser	دول) ا	UL Certified to UL and CSA Standards
	remote control	0	ball-proof (upon request)	(II)	CSA Certified to UL and CSA Standards
J	available upon request	O	accessory	\mathbf{Z}	Certified for North American Standards

IP RATING

IP20	protected against ingress of solid bodies greater than 12.5mm (finger)
IP33	protected against ingress of solid bodies greater than 2.5mm protected against sprays of water up to 60 degrees from the vertical (rain)
IP40	protected against ingress of solid bodies greater than 1mm (wire) no protection against the ingress of moisture
IP43	protected against ingress of solid bodies greater than 1mm (wire) protected against sprays of water up to 60 degrees from the vertical (rain)
IP44	protected against ingress of solid bodies greater than 1mm (wire) protected against water splashed from all directions
IP54	protected against limited ingress of dust (wet rooms/covered outdoor areas) protected against water splashed from all directions
IP65	protected against ingress of dust protected against jets of water
IP66	protected against ingress of dust protected against powerful jets of water or heavy seas
IP67	protected against ingress of dust protected against immersion of water between 15cm - 1m for 30 minutes
IP68	protected against ingress of dust protected against immersion of water under pressure for long periods

IK RATING

above the surface)

IK02	above the surface)
IK03	protected against 0.35 joules impact (equivalent to 0.25kg mass dropped from 140mm above the surface)
IK04	protected against 0.5 joules impact (equivalent to 0.25kg mass dropped from 200mm above the surface)
IK05	protected against 0.7 joules impact (equivalent to 0.25kg mass dropped from 280mm above the surface)
1K06	protected against 1 joules impact (equivalent to 0.25kg mass dropped from 400mm above the surface)
IK07	protected against 2 joules impact (equivalent to 0.5kg mass dropped from 400mm above the surface) $$
IK08	protected against 5 joules impact (equivalent to 1.7kg mass dropped from 300mm above the surface)
IK09	protected against 10 joules impact (equivalent to 5.0kg mass dropped from 200mm above the surface)

protected against 20 joules impact (equivalent to 5.0kg mass dropped from 400mm above the surface)

protected against 0.14 joules impact (equivalent to 0.25kg mass dropped from 56mm

protected against 0.2 joules impact (equivalent to 0.25kg mass dropped from 80mm